

# Full wwPDB X-ray Structure Validation Report (i)

#### Jun 22, 2024 – 12:55 PM EDT

PDB ID : 6RQA

Title : Crystal structure of the iminosuccinate reductase of Paracoccus denitrificans

in complex with NAD+

Authors : Zarzycki, J.; Severi, F.; Schada von Borzyskowski, L.; Erb, T.J.

Deposited on : 2019-05-15

Resolution : 2.56 Å(reported)

This is a Full wwPDB X-ray Structure Validation Report for a publicly released PDB entry.

We welcome your comments at validation@mail.wwpdb.org
A user guide is available at

https://www.wwpdb.org/validation/2017/XrayValidationReportHelp with specific help available everywhere you see the (i) symbol.

The types of validation reports are described at http://www.wwpdb.org/validation/2017/FAQs#types.

The following versions of software and data (see references (1)) were used in the production of this report:

MolProbity: 4.02b-467

Mogul : 2022.3.0, CSD as543be (2022)

Xtriage (Phenix) : 1.20.1

EDS : 2.37.1

buster-report : 1.1.7 (2018)

Percentile statistics : 20191225.v01 (using entries in the PDB archive December 25th 2019)

 $Refmac \quad : \quad 5.8.0158$ 

CCP4 : 7.0.044 (Gargrove)

Ideal geometry (proteins) : Engh & Huber (2001) Ideal geometry (DNA, RNA) : Parkinson et al. (1996)

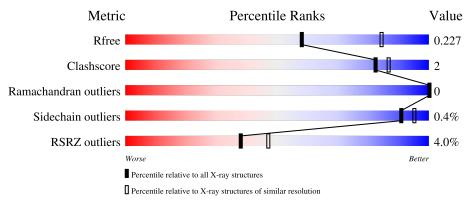
Validation Pipeline (wwPDB-VP) : 2.37.1

### 1 Overall quality at a glance (i)

The following experimental techniques were used to determine the structure: X- $RAY\ DIFFRACTION$ 

The reported resolution of this entry is 2.56 Å.

Percentile scores (ranging between 0-100) for global validation metrics of the entry are shown in the following graphic. The table shows the number of entries on which the scores are based.



Metric	$\begin{array}{c} \text{Whole archive} \\ (\#\text{Entries}) \end{array}$	$\begin{array}{c} {\rm Similar\ resolution} \\ (\#{\rm Entries,\ resolution\ range(\mathring{\rm A})}) \end{array}$
$R_{free}$	130704	1279 (2.58-2.54)
Clashscore	141614	1327 (2.58-2.54)
Ramachandran outliers	138981	1312 (2.58-2.54)
Sidechain outliers	138945	1312 (2.58-2.54)
RSRZ outliers	127900	1269 (2.58-2.54)

The table below summarises the geometric issues observed across the polymeric chains and their fit to the electron density. The red, orange, yellow and green segments of the lower bar indicate the fraction of residues that contain outliers for >=3, 2, 1 and 0 types of geometric quality criteria respectively. A grey segment represents the fraction of residues that are not modelled. The numeric value for each fraction is indicated below the corresponding segment, with a dot representing fractions <=5% The upper red bar (where present) indicates the fraction of residues that have poor fit to the electron density. The numeric value is given above the bar.

Mol	Chain	Length	Quality of chain		
1	A	341	88%	7%	6%
1	В	341	88%	6%	6%



## 2 Entry composition (i)

There are 5 unique types of molecules in this entry. The entry contains 5027 atoms, of which 0 are hydrogens and 0 are deuteriums.

In the tables below, the ZeroOcc column contains the number of atoms modelled with zero occupancy, the AltConf column contains the number of residues with at least one atom in alternate conformation and the Trace column contains the number of residues modelled with at most 2 atoms.

• Molecule 1 is a protein called iminosuccinate reductase.

$\mathbf{Mol}$	Chain	Residues	${f Atoms}$				ZeroOcc	AltConf	Trace	
1	A	322	Total	С	N	О	S	0	0	0
-	11	922	2390	1507	422	452	9	O	Ŭ.	
1	D	322	Total	С	N	Ο	S	0	0	0
1	Б	322	2390	1507	422	452	9	0	0	U

There are 42 discrepancies between the modelled and reference sequences:

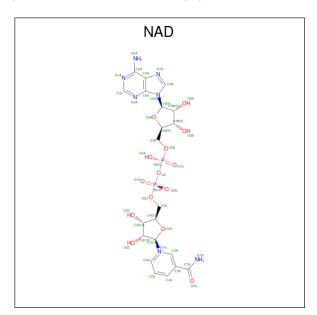
Chain	Residue	Modelled	Actual	Comment	Reference
A	-20	MET	-	initiating methionine	UNP A1B8Z0
A	-19	GLY	-	expression tag	UNP A1B8Z0
A	-18	HIS	-	expression tag	UNP A1B8Z0
A	-17	HIS	-	expression tag	UNP A1B8Z0
A	-16	HIS	-	expression tag	UNP A1B8Z0
A	-15	HIS	-	expression tag	UNP A1B8Z0
A	-14	HIS	-	expression tag	UNP A1B8Z0
A	-13	HIS	-	expression tag	UNP A1B8Z0
A	-12	HIS	-	expression tag	UNP A1B8Z0
A	-11	HIS	-	expression tag	UNP A1B8Z0
A	-10	HIS	-	expression tag	UNP A1B8Z0
A	-9	HIS	-	expression tag	UNP A1B8Z0
A	-8	SER	-	expression tag	UNP A1B8Z0
A	-7	SER	-	expression tag	UNP A1B8Z0
A	-6	GLY	-	expression tag	UNP A1B8Z0
A	-5	HIS	-	expression tag	UNP A1B8Z0
A	-4	ILE	-	expression tag	UNP A1B8Z0
A	-3	GLU	-	expression tag	UNP A1B8Z0
A	-2	GLY	-	expression tag	UNP A1B8Z0
A	-1	ARG	-	expression tag	UNP A1B8Z0
A	0	HIS	-	expression tag	UNP A1B8Z0
В	-20	MET	-	initiating methionine	UNP A1B8Z0
В	-19	GLY	-	expression tag	UNP A1B8Z0
В	-18	HIS	-	expression tag	UNP A1B8Z0
В	-17	HIS	-	expression tag	UNP A1B8Z0



Continued from previous page...

Chain	Residue	Modelled	Actual	Comment	Reference
В	-16	HIS	-	expression tag	UNP A1B8Z0
В	-15	HIS	-	expression tag	UNP A1B8Z0
В	-14	HIS	-	expression tag	UNP A1B8Z0
В	-13	HIS	-	expression tag	UNP A1B8Z0
В	-12	HIS	-	expression tag	UNP A1B8Z0
В	-11	HIS	1	expression tag	UNP A1B8Z0
В	-10	HIS	-	expression tag	UNP A1B8Z0
В	-9	HIS	-	expression tag	UNP A1B8Z0
В	-8	SER	-	expression tag	UNP A1B8Z0
В	-7	SER	-	expression tag	UNP A1B8Z0
В	-6	GLY	-	expression tag	UNP A1B8Z0
В	-5	HIS	-	expression tag	UNP A1B8Z0
В	-4	ILE	-	expression tag	UNP A1B8Z0
В	-3	GLU	-	expression tag	UNP A1B8Z0
В	-2	GLY	-	expression tag	UNP A1B8Z0
В	-1	ARG	=	expression tag	UNP A1B8Z0
В	0	HIS	-	expression tag	UNP A1B8Z0

 $\bullet$  Molecule 2 is NICOTINAMIDE-ADENINE-DINUCLEOTIDE (three-letter code: NAD) (formula:  $C_{21}H_{27}N_7O_{14}P_2)$  (labeled as "Ligand of Interest" by depositor).



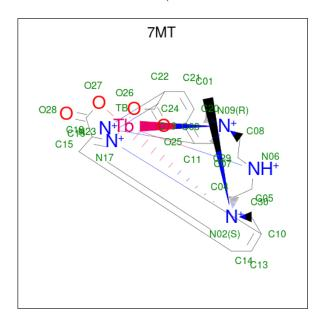
Mol	Chain	Residues	Atoms					ZeroOcc	AltConf	
9	۸	1	Total	С	N	О	Р	0	0	
	2   A	1	44	21	7	14	2	U		
9	D	1	Total	С	N	О	Р	0	0	
2 B	1	44	21	7	14	2	U	U		



• Molecule 3 is TERBIUM(III) ION (three-letter code: TB) (formula: Tb).

Mol	Chain	Residues	Atom	ıs	ZeroOcc	AltConf
3	A	2	Total 2	Tb 2	0	0

 $\bullet$  Molecule 4 is Tb-Xo4 (three-letter code: 7MT) (formula:  $\rm C_{20}H_{23}N_5O_4Tb).$ 



Mol	Chain	Residues	Atoms				ZeroOcc	AltConf	
4	В	1	Total 30	C 20	N 5	O 4	Tb 1	0	0

• Molecule 5 is water.

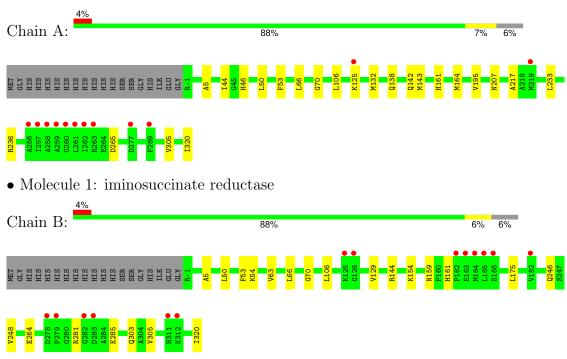
Mol	Chain	Residues	Atoms	ZeroOcc	AltConf
5	A	65	Total O 65 65	0	0
5	В	62	Total O 62 62	0	0



## 3 Residue-property plots (i)

These plots are drawn for all protein, RNA, DNA and oligosaccharide chains in the entry. The first graphic for a chain summarises the proportions of the various outlier classes displayed in the second graphic. The second graphic shows the sequence view annotated by issues in geometry and electron density. Residues are color-coded according to the number of geometric quality criteria for which they contain at least one outlier: green = 0, yellow = 1, orange = 2 and red = 3 or more. A red dot above a residue indicates a poor fit to the electron density (RSRZ > 2). Stretches of 2 or more consecutive residues without any outlier are shown as a green connector. Residues present in the sample, but not in the model, are shown in grey.

• Molecule 1: iminosuccinate reductase





## 4 Data and refinement statistics (i)

Property	Value	Source
Space group	P 21 21 21	Depositor
Cell constants	50.39Å 72.41Å 164.27Å	Donogitor
a, b, c, $\alpha$ , $\beta$ , $\gamma$	$90.00^{\circ}$ $90.00^{\circ}$ $90.00^{\circ}$	Depositor
Resolution (Å)	29.40 - 2.56	Depositor
resolution (A)	29.40 - 2.56	EDS
% Data completeness	99.9 (29.40-2.56)	Depositor
(in resolution range)	99.9 (29.40-2.56)	EDS
$R_{merge}$	0.10	Depositor
$R_{sym}$	(Not available)	Depositor
$< I/\sigma(I) > 1$	2.74  (at  2.57Å)	Xtriage
Refinement program	PHENIX	Depositor
P.P.	0.176 , $0.225$	Depositor
$R, R_{free}$	0.178 , $0.227$	DCC
$R_{free}$ test set	1995 reflections (9.93%)	wwPDB-VP
Wilson B-factor (Å <sup>2</sup> )	46.7	Xtriage
Anisotropy	0.638	Xtriage
Bulk solvent $k_{sol}(e/Å^3)$ , $B_{sol}(Å^2)$	0.35, 44.7	EDS
L-test for twinning <sup>2</sup>	$ < L > = 0.49, < L^2> = 0.32$	Xtriage
Estimated twinning fraction	No twinning to report.	Xtriage
$F_o, F_c$ correlation	0.95	EDS
Total number of atoms	5027	wwPDB-VP
Average B, all atoms $(Å^2)$	52.0	wwPDB-VP

Xtriage's analysis on translational NCS is as follows: The largest off-origin peak in the Patterson function is 5.19% of the height of the origin peak. No significant pseudotranslation is detected.

<sup>&</sup>lt;sup>2</sup>Theoretical values of <|L|>,  $<L^2>$  for acentric reflections are 0.5, 0.333 respectively for untwinned datasets, and 0.375, 0.2 for perfectly twinned datasets.



<sup>&</sup>lt;sup>1</sup>Intensities estimated from amplitudes.

### 5 Model quality (i)

### 5.1 Standard geometry (i)

Bond lengths and bond angles in the following residue types are not validated in this section: TB, NAD, 7MT

The Z score for a bond length (or angle) is the number of standard deviations the observed value is removed from the expected value. A bond length (or angle) with |Z| > 5 is considered an outlier worth inspection. RMSZ is the root-mean-square of all Z scores of the bond lengths (or angles).

Mol	Chain	Bond	lengths	Bond angles		
MIOI	Chain	RMSZ	# Z  > 5	RMSZ	# Z  > 5	
1	A	0.26	0/2433	0.43	0/3296	
1	В	0.31	0/2433	0.43	0/3296	
All	All	0.29	0/4866	0.43	0/6592	

There are no bond length outliers.

There are no bond angle outliers.

There are no chirality outliers.

There are no planarity outliers.

### 5.2 Too-close contacts (i)

In the following table, the Non-H and H(model) columns list the number of non-hydrogen atoms and hydrogen atoms in the chain respectively. The H(added) column lists the number of hydrogen atoms added and optimized by MolProbity. The Clashes column lists the number of clashes within the asymmetric unit, whereas Symm-Clashes lists symmetry-related clashes.

Mol	Chain	Non-H	H(model)	H(added)	Clashes	Symm-Clashes
1	A	2390	0	2387	13	0
1	В	2390	0	2387	13	0
2	A	44	0	26	1	0
2	В	44	0	26	0	0
3	A	2	0	0	0	0
4	В	30	0	0	0	0
5	A	65	0	0	0	0
5	В	62	0	0	2	0
All	All	5027	0	4826	24	0

The all-atom clashscore is defined as the number of clashes found per 1000 atoms (including hydrogen atoms). The all-atom clashscore for this structure is 2.



All (24) close contacts within the same asymmetric unit are listed below, sorted by their clash magnitude.

A 4 1	A 4 0	Interatomic	Clash
Atom-1	Atom-2	${\rm distance}(\mathring{\rm A})$	overlap (Å)
1:A:53:PHE:HB3	1:A:66:LEU:HD12	1.82	0.61
1:B:53:PHE:HB3	1:B:66:LEU:HD12	1.84	0.60
1:B:246:GLN:NE2	5:B:502:HOH:O	2.36	0.58
1:A:207:ASN:OD1	1:A:236:ARG:NH1	2.36	0.57
1:B:248:VAL:HG11	1:B:264:GLU:HG3	1.86	0.56
1:A:207:ASN:HA	1:A:233:LEU:HB2	1.89	0.54
1:B:54:LYS:NZ	5:B:505:HOH:O	2.39	0.54
1:B:129:VAL:HG22	1:B:154:LYS:HB3	1.88	0.54
1:B:144:ARG:HG2	1:B:175:LEU:HD21	1.89	0.54
1:A:106:LEU:HD21	1:A:305:VAL:HG21	1.93	0.51
1:B:106:LEU:HD21	1:B:305:VAL:HG11	1.93	0.50
1:A:44:ILE:HG13	1:A:46:HIS:H	1.77	0.50
1:B:63:VAL:HG22	1:B:303:GLN:HG3	1.93	0.49
1:A:132:MET:HG3	1:A:143:MET:HE2	1.95	0.49
1:B:50:LEU:O	1:B:70:GLY:HA3	2.14	0.47
1:A:138:GLN:HE22	2:A:401:NAD:H5N	1.79	0.46
1:A:161:HIS:HB2	1:A:164:MET:HE2	1.98	0.46
1:B:159:ASN:ND2	1:B:161:HIS:O	2.52	0.43
1:A:5:ALA:HA	1:B:320:ILE:HA	2.00	0.42
1:A:320:ILE:HA	1:B:5:ALA:HA	2.01	0.42
1:A:195:VAL:HG22	1:A:217:ALA:HB3	2.00	0.42
1:A:50:LEU:O	1:A:70:GLY:HA3	2.20	0.41
1:B:281:ARG:NH2	1:B:285:GLU:O	2.54	0.41
1:A:138:GLN:O	1:A:142:GLN:HG2	2.21	0.40

There are no symmetry-related clashes.

### 5.3 Torsion angles (i)

#### 5.3.1 Protein backbone (i)

In the following table, the Percentiles column shows the percent Ramachandran outliers of the chain as a percentile score with respect to all X-ray entries followed by that with respect to entries of similar resolution.

The Analysed column shows the number of residues for which the backbone conformation was analysed, and the total number of residues.



Mol	Chain	Analysed	Favoured	Allowed	Outliers	Perce	ntiles
1	A	320/341 (94%)	316 (99%)	4 (1%)	0	100	100
1	В	320/341 (94%)	316 (99%)	4 (1%)	0	100	100
All	All	640/682 (94%)	632 (99%)	8 (1%)	0	100	100

There are no Ramachandran outliers to report.

#### 5.3.2 Protein sidechains (i)

In the following table, the Percentiles column shows the percent sidechain outliers of the chain as a percentile score with respect to all X-ray entries followed by that with respect to entries of similar resolution.

The Analysed column shows the number of residues for which the sidechain conformation was analysed, and the total number of residues.

Mol	Chain	Analysed	Rotameric Outliers		Percentiles			
1	A	239/255 (94%)	237 (99%)	2 (1%)	81	88		
1	В	$239/255 \ (94\%)$	239 (100%)	0	100	100		
All	All	478/510 (94%)	476 (100%)	2 (0%)	91	95		

All (2) residues with a non-rotameric sidechain are listed below:

Mol	Chain	Res	Type
1	A	125	LYS
1	A	265	ASP

Sometimes sidechains can be flipped to improve hydrogen bonding and reduce clashes. There are no such sidechains identified.

#### 5.3.3 RNA (i)

There are no RNA molecules in this entry.

## 5.4 Non-standard residues in protein, DNA, RNA chains (i)

There are no non-standard protein/DNA/RNA residues in this entry.



### 5.5 Carbohydrates (i)

There are no monosaccharides in this entry.

### 5.6 Ligand geometry (i)

Of 5 ligands modelled in this entry, 2 are monoatomic - leaving 3 for Mogul analysis.

In the following table, the Counts columns list the number of bonds (or angles) for which Mogul statistics could be retrieved, the number of bonds (or angles) that are observed in the model and the number of bonds (or angles) that are defined in the Chemical Component Dictionary. The Link column lists molecule types, if any, to which the group is linked. The Z score for a bond length (or angle) is the number of standard deviations the observed value is removed from the expected value. A bond length (or angle) with |Z| > 2 is considered an outlier worth inspection. RMSZ is the root-mean-square of all Z scores of the bond lengths (or angles).

Mol	Mol Type Chain Res Link		Link	Вс	ond leng	ths	Bond angles			
MIOI	Type	Chain	nes	Lilik	Counts	RMSZ	# Z  > 2	Counts	RMSZ	# Z >2
2	NAD	В	401	-	42,48,48	1.52	5 (11%)	50,73,73	1.97	17 (34%)
2	NAD	A	401	-	42,48,48	1.52	6 (14%)	50,73,73	1.98	17 (34%)
4	7MT	В	402	1	21,38,38	1.45	2 (9%)	22,76,76	1.78	5 (22%)

In the following table, the Chirals column lists the number of chiral outliers, the number of chiral centers analysed, the number of these observed in the model and the number defined in the Chemical Component Dictionary. Similar counts are reported in the Torsion and Rings columns. '-' means no outliers of that kind were identified.

Mol	Type	Chain	Res	Link	Chirals	Torsions	Rings
2	NAD	В	401	-	-	10/26/62/62	0/5/5/5
2	NAD	A	401	-	-	10/26/62/62	0/5/5/5

All (13) bond length outliers are listed below:

Mol	Chain	Res	Type	Atoms	Z	$\operatorname{Observed}(\text{\AA})$	Ideal(A)
2	В	401	NAD	PN-O5D	5.00	1.79	1.59
2	A	401	NAD	PN-O5D	4.92	1.78	1.59
2	В	401	NAD	PA-O5B	3.91	1.74	1.59
4	В	402	7MT	C30-C10	3.86	1.55	1.51
2	A	401	NAD	PA-O5B	3.72	1.74	1.59
4	В	402	7MT	C29-C11	3.59	1.55	1.51
2	В	401	NAD	C7N-N7N	2.68	1.37	1.33
2	A	401	NAD	C7N-N7N	2.63	1.37	1.33
2	В	401	NAD	C2A-N3A	2.36	1.35	1.32



Continued from previous page...

Mol	Chain	Res	Type	Atoms	$\mathbf{Z}$	Observed(A)	$\operatorname{Ideal}( ext{\AA})$
2	A	401	NAD	C2A-N3A	2.25	1.35	1.32
2	A	401	NAD	O5D-C5D	-2.09	1.36	1.44
2	В	401	NAD	O5D-C5D	-2.06	1.36	1.44
2	A	401	NAD	C2A-N1A	2.00	1.37	1.33

All (39) bond angle outliers are listed below:

2         B         401         NAD         C4D-O4D-C1D         -4.95         105.39         109.92           2         A         401         NAD         C4D-O4D-C1D         -4.79         105.54         109.92           2         A         401         NAD         O3-PA-O1A         -4.32         97.71         110.70           2         B         401         NAD         O3-PA-O1A         -4.29         97.80         110.70           2         A         401         NAD         O2A-PA-O1A         -4.29         97.80         110.70           2         A         401         NAD         O2A-PA-O1A         -4.02         131.16         112.44           2         B         401         NAD         O2A-PA-O3         3.91         117.83         107.27           2         B         401         NAD         O2N-PN-O1N         3.82         130.23         112.44           2         B         401         NAD         O2N-PN-O1N         3.81         130.19         112.44           4         B         402         7MT         O26-C24-O25         -3.56         119.69         125.35           4         B         402	Mol	Chain	Res	Type	Atoms	$\mathbf{Z}$	$Observed(^o)$	$\operatorname{Ideal}({}^{o})$
2         A         401         NAD         O3-PA-O1A         -4.32         97.71         110.70           2         B         401         NAD         O3-PA-O1A         -4.29         97.80         110.70           2         A         401         NAD         O2A-PA-O1A         4.02         131.16         112.44           2         B         401         NAD         O2A-PA-O1A         3.97         130.92         112.44           2         A         401         NAD         O2A-PA-O3         3.91         117.83         107.27           2         B         401         NAD         O2A-PA-O3         3.85         117.69         107.27           2         A         401         NAD         O2A-PA-O3         3.85         117.69         107.27           2         A         401         NAD         O2N-PN-O1N         3.81         130.19         112.44           4         B         402         7MT         O26-C24-O25         -3.56         119.69         125.35           4         B         402         7MT         O26-C24-C22         3.53         120.25         115.69           2         A         401	2	В	401	NAD	C4D-O4D-C1D	-4.95	105.39	109.92
2         B         401         NAD         O3-PA-O1A         -4.29         97.80         110.70           2         A         401         NAD         O2A-PA-O1A         4.02         131.16         112.44           2         B         401         NAD         O2A-PA-O1A         3.97         130.92         112.44           2         A         401         NAD         O2A-PA-O3         3.91         117.83         107.27           2         B         401         NAD         O2A-PA-O3         3.85         117.69         107.27           2         A         401         NAD         O2N-PN-O1N         3.82         130.23         112.44           2         B         401         NAD         O2N-PN-O1N         3.81         130.19         112.44           4         B         402         7MT         O26-C24-C22         3.53         120.25         115.69           4         B         402         7MT         O26-C24-C22         3.53         120.25         115.69           2         A         401         NAD         O3-PN-O1N         3.26         120.52         110.70           4         B         402	2	A	401	NAD	C4D-O4D-C1D	-4.79	105.54	109.92
2         A         401         NAD         O2A-PA-O1A         4.02         131.16         112.44           2         B         401         NAD         O2A-PA-O1A         3.97         130.92         112.44           2         A         401         NAD         O2A-PA-O3         3.91         117.83         107.27           2         B         401         NAD         O2A-PA-O3         3.85         117.69         107.27           2         A         401         NAD         O2N-PN-O1N         3.82         130.23         112.44           2         B         401         NAD         O2N-PN-O1N         3.81         130.19         112.44           4         B         402         7MT         O26-C24-O25         -3.56         119.69         125.35           4         B         402         7MT         O26-C24-C22         3.53         120.25         115.69           2         A         401         NAD         O3-PN-O1N         3.26         120.52         110.70           4         B         402         7MT         O27-C18-C26         2.320         120.27         125.35           2         B         401	2	A	401	NAD	O3-PA-O1A	-4.32	97.71	110.70
2         B         401         NAD         O2A-PA-O1A         3.97         130.92         112.44           2         A         401         NAD         O2A-PA-O3         3.91         117.83         107.27           2         B         401         NAD         O2A-PA-O3         3.85         117.69         107.27           2         A         401         NAD         O2A-PA-O3         3.85         117.69         107.27           2         A         401         NAD         O2N-PN-O1N         3.82         130.23         112.44           2         B         401         NAD         O2N-PN-O1N         3.81         130.19         112.44           4         B         402         7MT         O26-C24-O25         -3.56         119.69         125.35           4         B         402         7MT         O26-C24-C22         3.53         120.25         110.70           4         B         402         7MT         O27-C18-O28         -3.20         120.27         125.35           2         B         401         NAD         O3-PN-O1N         3.19         120.31         110.70           4         B         402	2	В	401	NAD	O3-PA-O1A	-4.29	97.80	110.70
2         A         401         NAD         O2A-PA-O3         3.91         117.83         107.27           2         B         401         NAD         O2A-PA-O3         3.85         117.69         107.27           2         A         401         NAD         O2N-PN-O1N         3.82         130.23         112.44           2         B         401         NAD         O2N-PN-O1N         3.81         130.19         112.44           4         B         402         7MT         O26-C24-O25         -3.56         119.69         125.35           4         B         402         7MT         O26-C24-C22         3.53         120.25         115.69           2         A         401         NAD         O3-PN-O1N         3.26         120.52         110.70           4         B         402         7MT         O27-C18-O28         -3.20         120.27         125.35           2         A         401         NAD         O3-PN-O1N         3.19         120.31         110.70           4         B         402         7MT         O27-C18-C16         2.96         119.52         115.69           2         A         401	2	A	401	NAD	O2A-PA-O1A	4.02	131.16	112.44
2         B         401         NAD         O2A-PA-O3         3.85         117.69         107.27           2         A         401         NAD         O2N-PN-O1N         3.82         130.23         112.44           2         B         401         NAD         O2N-PN-O1N         3.81         130.19         112.44           4         B         402         7MT         O26-C24-O25         -3.56         119.69         125.35           4         B         402         7MT         O26-C24-C22         3.53         120.25         115.69           2         A         401         NAD         O3-PN-O1N         3.26         120.52         110.70           4         B         402         7MT         O27-C18-O28         -3.20         120.27         125.35           2         B         401         NAD         O3-PN-O1N         3.19         120.31         110.70           4         B         402         7MT         O27-C18-C16         2.96         119.52         115.69           2         A         401         NAD         O5B-PA-O1A         -2.82         97.77         108.94           2         B         401	2	В	401	NAD	O2A-PA-O1A	3.97	130.92	112.44
2         A         401         NAD         O2N-PN-O1N         3.82         130.23         112.44           2         B         401         NAD         O2N-PN-O1N         3.81         130.19         112.44           4         B         402         7MT         O26-C24-O25         -3.56         119.69         125.35           4         B         402         7MT         O26-C24-C22         3.53         120.25         115.69           2         A         401         NAD         O3-PN-O1N         3.26         120.52         110.70           4         B         402         7MT         O27-C18-O28         -3.20         120.27         125.35           2         B         401         NAD         O3-PN-O1N         3.19         120.31         110.70           4         B         402         7MT         O27-C18-C16         2.96         119.52         115.69           2         A         401         NAD         O5B-PA-O1A         -2.82         97.77         108.94           2         B         401         NAD         O2N-PN-O3         -2.75         99.83         107.27           2         A         401	2	A	401	NAD	O2A-PA-O3	3.91	117.83	107.27
2         B         401         NAD         O2N-PN-O1N         3.81         130.19         112.44           4         B         402         7MT         O26-C24-O25         -3.56         119.69         125.35           4         B         402         7MT         O26-C24-C22         3.53         120.25         115.69           2         A         401         NAD         O3-PN-O1N         3.26         120.52         110.70           4         B         402         7MT         O27-C18-O28         -3.20         120.27         125.35           2         B         401         NAD         O3-PN-O1N         3.19         120.31         110.70           4         B         402         7MT         O27-C18-C16         2.96         119.52         115.69           2         A         401         NAD         O5B-PA-O1A         -2.82         97.77         108.94           2         B         401         NAD         O2N-PN-O3         -2.75         99.83         107.27           2         A         401         NAD         O2N-PN-O3         -2.71         99.96         107.27           2         B         401	2	В	401	NAD	O2A-PA-O3	3.85	117.69	107.27
4         B         402         7MT         O26-C24-O25         -3.56         119.69         125.35           4         B         402         7MT         O26-C24-C22         3.53         120.25         115.69           2         A         401         NAD         O3-PN-O1N         3.26         120.52         110.70           4         B         402         7MT         O27-C18-O28         -3.20         120.27         125.35           2         B         401         NAD         O3-PN-O1N         3.19         120.31         110.70           4         B         402         7MT         O27-C18-C16         2.96         119.52         115.69           2         A         401         NAD         O3-PN-O1N         3.19         120.31         110.70           4         B         402         7MT         O27-C18-C16         2.96         119.52         115.69           2         A         401         NAD         O5P-PA-O1A         -2.82         97.77         108.94           2         B         401         NAD         O2N-PN-O3         -2.75         99.83         107.27           2         A         401	2	A	401	NAD	O2N-PN-O1N	3.82	130.23	112.44
4         B         402         7MT         O26-C24-C22         3.53         120.25         115.69           2         A         401         NAD         O3-PN-O1N         3.26         120.52         110.70           4         B         402         7MT         O27-C18-O28         -3.20         120.27         125.35           2         B         401         NAD         O3-PN-O1N         3.19         120.31         110.70           4         B         402         7MT         O27-C18-C16         2.96         119.52         115.69           2         A         401         NAD         O3-PN-O1A         -2.82         97.77         108.94           2         A         401         NAD         O5B-PA-O1A         -2.82         97.77         108.94           2         B         401         NAD         O2N-PN-O3         -2.75         99.83         107.27           2         A         401         NAD         O2N-PN-O3         -2.71         99.96         107.27           2         B         401         NAD         O5B-PA-O1A         -2.67         98.35         108.94           2         B         401	2	В	401	NAD	O2N-PN-O1N	3.81	130.19	112.44
2         A         401         NAD         O3-PN-O1N         3.26         120.52         110.70           4         B         402         7MT         O27-C18-O28         -3.20         120.27         125.35           2         B         401         NAD         O3-PN-O1N         3.19         120.31         110.70           4         B         402         7MT         O27-C18-C16         2.96         119.52         115.69           2         A         401         NAD         O5B-PA-O1A         -2.82         97.77         108.94           2         B         401         NAD         O2N-PN-O3         -2.75         99.83         107.27           2         A         401         NAD         C2B-C4B-C3B         -2.73         105.37         115.21           2         A         401         NAD         O2N-PN-O3         -2.71         99.96         107.27           2         B         401         NAD         O5B-PA-O1A         -2.67         98.35         108.94           2         B         401         NAD         C5B-C4B-C3B         -2.60         105.85         115.21           2         A         401	4	В	402	7MT	O26-C24-O25	-3.56	119.69	125.35
4         B         402         7MT         O27-C18-O28         -3.20         120.27         125.35           2         B         401         NAD         O3-PN-O1N         3.19         120.31         110.70           4         B         402         7MT         O27-C18-C16         2.96         119.52         115.69           2         A         401         NAD         O5B-PA-O1A         -2.82         97.77         108.94           2         B         401         NAD         O2N-PN-O3         -2.75         99.83         107.27           2         A         401         NAD         C5B-C4B-C3B         -2.73         105.37         115.21           2         A         401         NAD         O2N-PN-O3         -2.71         99.96         107.27           2         B         401         NAD         O5B-PA-O1A         -2.67         98.35         108.94           2         B         401         NAD         C5B-C4B-C3B         -2.60         105.85         115.21           2         A         401         NAD         PN-O5D-C5D         -2.59         106.51         121.35           2         A         401	4	В	402	7MT	O26-C24-C22	3.53	120.25	115.69
2         B         401         NAD         O3-PN-O1N         3.19         120.31         110.70           4         B         402         7MT         O27-C18-C16         2.96         119.52         115.69           2         A         401         NAD         O5B-PA-O1A         -2.82         97.77         108.94           2         B         401         NAD         O2N-PN-O3         -2.75         99.83         107.27           2         A         401         NAD         C5B-C4B-C3B         -2.73         105.37         115.21           2         A         401         NAD         O2N-PN-O3         -2.71         99.96         107.27           2         B         401         NAD         O5B-PA-O1A         -2.67         98.35         108.94           2         B         401         NAD         O5B-PA-O1A         -2.67         98.35         108.94           2         B         401         NAD         C5B-C4B-C3B         -2.60         105.85         115.21           2         A         401         NAD         PN-O5D-C5D         -2.59         106.51         121.35           2         A         401	2	A	401	NAD	O3-PN-O1N	3.26	120.52	110.70
4         B         402         7MT         O27-C18-C16         2.96         119.52         115.69           2         A         401         NAD         O5B-PA-O1A         -2.82         97.77         108.94           2         B         401         NAD         O2N-PN-O3         -2.75         99.83         107.27           2         A         401         NAD         C5B-C4B-C3B         -2.73         105.37         115.21           2         A         401         NAD         O2N-PN-O3         -2.71         99.96         107.27           2         B         401         NAD         O5B-PA-O1A         -2.67         98.35         108.94           2         B         401         NAD         O5B-PA-O1A         -2.67         98.35         108.94           2         B         401         NAD         C5B-C4B-C3B         -2.60         105.85         115.21           2         A         401         NAD         PN-O5D-C5D         -2.59         106.51         121.35           2         A         401         NAD         O5D-PN-O1N         -2.58         98.71         108.94           2         B         401	4	В	402	7MT	O27-C18-O28	-3.20	120.27	125.35
2       A       401       NAD       O5B-PA-O1A       -2.82       97.77       108.94         2       B       401       NAD       O2N-PN-O3       -2.75       99.83       107.27         2       A       401       NAD       C5B-C4B-C3B       -2.73       105.37       115.21         2       A       401       NAD       O2N-PN-O3       -2.71       99.96       107.27         2       B       401       NAD       O5B-PA-O1A       -2.67       98.35       108.94         2       B       401       NAD       O5B-PA-O1A       -2.67       98.35       108.94         2       B       401       NAD       C5B-C4B-C3B       -2.60       105.85       115.21         2       A       401       NAD       PN-O5D-C5D       -2.59       106.51       121.35         2       A       401       NAD       O5D-PN-O1N       -2.58       98.71       108.94         2       B       401       NAD       O5D-PN-O1N       -2.56       98.78       108.94         2       B       401       NAD       PN-O5D-C5D       -2.55       106.76       121.35         2       A </td <td>2</td> <td>В</td> <td>401</td> <td>NAD</td> <td>O3-PN-O1N</td> <td>3.19</td> <td>120.31</td> <td>110.70</td>	2	В	401	NAD	O3-PN-O1N	3.19	120.31	110.70
2         B         401         NAD         O2N-PN-O3         -2.75         99.83         107.27           2         A         401         NAD         C5B-C4B-C3B         -2.73         105.37         115.21           2         A         401         NAD         O2N-PN-O3         -2.71         99.96         107.27           2         B         401         NAD         O5B-PA-O1A         -2.67         98.35         108.94           2         B         401         NAD         C5B-C4B-C3B         -2.60         105.85         115.21           2         A         401         NAD         PN-O5D-C5D         -2.59         106.51         121.35           2         A         401         NAD         O5D-PN-O1N         -2.58         98.71         108.94           2         B         401         NAD         O5D-PN-O1N         -2.56         98.78         108.94           2         B         401         NAD         PN-O5D-C5D         -2.55         106.76         121.35           2         A         401         NAD         PA-O5B-C5B         -2.50         107.03         121.35           2         A         401	4	В	402	7MT	O27-C18-C16	2.96	119.52	115.69
2         A         401         NAD         C5B-C4B-C3B         -2.73         105.37         115.21           2         A         401         NAD         O2N-PN-O3         -2.71         99.96         107.27           2         B         401         NAD         O5B-PA-O1A         -2.67         98.35         108.94           2         B         401         NAD         C5B-C4B-C3B         -2.60         105.85         115.21           2         A         401         NAD         C5B-C4B-C3B         -2.60         105.85         115.21           2         A         401         NAD         PN-O5D-C5D         -2.59         106.51         121.35           2         A         401         NAD         O5D-PN-O1N         -2.58         98.71         108.94           2         B         401         NAD         O5D-PN-O1N         -2.56         98.78         108.94           2         B         401         NAD         PN-O5D-C5D         -2.55         106.76         121.35           2         A         401         NAD         PA-O5B-C5B         -2.50         107.03         121.35           2         A         401 <td>2</td> <td>A</td> <td>401</td> <td>NAD</td> <td>O5B-PA-O1A</td> <td>-2.82</td> <td>97.77</td> <td>108.94</td>	2	A	401	NAD	O5B-PA-O1A	-2.82	97.77	108.94
2         A         401         NAD         O2N-PN-O3         -2.71         99.96         107.27           2         B         401         NAD         O5B-PA-O1A         -2.67         98.35         108.94           2         B         401         NAD         C5B-C4B-C3B         -2.60         105.85         115.21           2         A         401         NAD         PN-O5D-C5D         -2.59         106.51         121.35           2         A         401         NAD         O5D-PN-O1N         -2.58         98.71         108.94           2         B         401         NAD         O5D-PN-O1N         -2.56         98.78         108.94           2         B         401         NAD         O5D-PN-O1N         -2.56         98.78         108.94           2         B         401         NAD         PN-O5D-C5D         -2.55         106.76         121.35           2         A         401         NAD         PA-O5B-C5B         -2.50         107.03         121.35           2         A         401         NAD         O2N-PN-O5D         -2.43         96.56         107.57           2         B         401	2	В	401	NAD	O2N-PN-O3	-2.75	99.83	107.27
2         B         401         NAD         O5B-PA-O1A         -2.67         98.35         108.94           2         B         401         NAD         C5B-C4B-C3B         -2.60         105.85         115.21           2         A         401         NAD         PN-O5D-C5D         -2.59         106.51         121.35           2         A         401         NAD         O5D-PN-O1N         -2.58         98.71         108.94           2         B         401         NAD         O5D-PN-O1N         -2.56         98.78         108.94           2         B         401         NAD         O5D-PN-O1N         -2.56         98.78         108.94           2         B         401         NAD         O5D-PN-O1N         -2.56         98.78         108.94           2         B         401         NAD         PN-O5D-C5D         -2.55         106.76         121.35           2         A         401         NAD         PA-O5B-C5B         -2.50         107.03         121.35           2         A         401         NAD         PA-O5B-C5B         -2.42         107.47         121.35           2         B         401	2	A	401	NAD	C5B-C4B-C3B	-2.73	105.37	115.21
2       B       401       NAD       C5B-C4B-C3B       -2.60       105.85       115.21         2       A       401       NAD       PN-O5D-C5D       -2.59       106.51       121.35         2       A       401       NAD       O5D-PN-O1N       -2.58       98.71       108.94         2       B       401       NAD       O5D-PN-O1N       -2.56       98.78       108.94         2       B       401       NAD       PN-O5D-C5D       -2.55       106.76       121.35         2       A       401       NAD       PA-O5B-C5B       -2.50       107.03       121.35         2       A       401       NAD       O2N-PN-O5D       -2.43       96.56       107.57         2       B       401       NAD       PA-O5B-C5B       -2.42       107.47       121.35         2       B       401       NAD       O2N-PN-O5D       -2.41       96.66       107.57         2       A       401       NAD       C5D-C4D-C3D       -2.28       107.00       115.21         2       B       401       NAD       O4B-C1B-N9A       -2.27       105.74       108.75         2       <	2	A	401	NAD	O2N-PN-O3	-2.71	99.96	107.27
2       A       401       NAD       PN-O5D-C5D       -2.59       106.51       121.35         2       A       401       NAD       O5D-PN-O1N       -2.58       98.71       108.94         2       B       401       NAD       O5D-PN-O1N       -2.56       98.78       108.94         2       B       401       NAD       PN-O5D-C5D       -2.55       106.76       121.35         2       A       401       NAD       PA-O5B-C5B       -2.50       107.03       121.35         2       A       401       NAD       O2N-PN-O5D       -2.43       96.56       107.57         2       B       401       NAD       PA-O5B-C5B       -2.42       107.47       121.35         2       B       401       NAD       O2N-PN-O5D       -2.41       96.66       107.57         2       A       401       NAD       C5D-C4D-C3D       -2.28       107.00       115.21         2       B       401       NAD       O4B-C1B-N9A       -2.27       105.74       108.75         2       A       401       NAD       C1B-N9A-C4A       -2.26       122.68       126.64	2	В	401	NAD	O5B-PA-O1A	-2.67	98.35	108.94
2       A       401       NAD       O5D-PN-O1N       -2.58       98.71       108.94         2       B       401       NAD       O5D-PN-O1N       -2.56       98.78       108.94         2       B       401       NAD       PN-O5D-C5D       -2.55       106.76       121.35         2       A       401       NAD       PA-O5B-C5B       -2.50       107.03       121.35         2       A       401       NAD       O2N-PN-O5D       -2.43       96.56       107.57         2       B       401       NAD       PA-O5B-C5B       -2.42       107.47       121.35         2       B       401       NAD       O2N-PN-O5D       -2.41       96.66       107.57         2       A       401       NAD       C5D-C4D-C3D       -2.28       107.00       115.21         2       B       401       NAD       O4B-C1B-N9A       -2.27       105.74       108.75         2       A       401       NAD       C1B-N9A-C4A       -2.26       122.68       126.64	2	В	401	NAD	C5B-C4B-C3B	-2.60	105.85	115.21
2     B     401     NAD     O5D-PN-O1N     -2.56     98.78     108.94       2     B     401     NAD     PN-O5D-C5D     -2.55     106.76     121.35       2     A     401     NAD     PA-O5B-C5B     -2.50     107.03     121.35       2     A     401     NAD     O2N-PN-O5D     -2.43     96.56     107.57       2     B     401     NAD     PA-O5B-C5B     -2.42     107.47     121.35       2     B     401     NAD     O2N-PN-O5D     -2.41     96.66     107.57       2     A     401     NAD     C5D-C4D-C3D     -2.28     107.00     115.21       2     B     401     NAD     O4B-C1B-N9A     -2.27     105.74     108.75       2     A     401     NAD     C1B-N9A-C4A     -2.26     122.68     126.64	2	A	401	NAD	PN-O5D-C5D	-2.59	106.51	121.35
2     B     401     NAD     PN-O5D-C5D     -2.55     106.76     121.35       2     A     401     NAD     PA-O5B-C5B     -2.50     107.03     121.35       2     A     401     NAD     O2N-PN-O5D     -2.43     96.56     107.57       2     B     401     NAD     PA-O5B-C5B     -2.42     107.47     121.35       2     B     401     NAD     O2N-PN-O5D     -2.41     96.66     107.57       2     A     401     NAD     C5D-C4D-C3D     -2.28     107.00     115.21       2     B     401     NAD     O4B-C1B-N9A     -2.27     105.74     108.75       2     A     401     NAD     C1B-N9A-C4A     -2.26     122.68     126.64	2	A	401	NAD	O5D-PN-O1N	-2.58	98.71	108.94
2       A       401       NAD       PA-O5B-C5B       -2.50       107.03       121.35         2       A       401       NAD       O2N-PN-O5D       -2.43       96.56       107.57         2       B       401       NAD       PA-O5B-C5B       -2.42       107.47       121.35         2       B       401       NAD       O2N-PN-O5D       -2.41       96.66       107.57         2       A       401       NAD       C5D-C4D-C3D       -2.28       107.00       115.21         2       B       401       NAD       O4B-C1B-N9A       -2.27       105.74       108.75         2       A       401       NAD       C1B-N9A-C4A       -2.26       122.68       126.64	2	В	401	NAD	O5D-PN-O1N	-2.56	98.78	108.94
2     A     401     NAD     O2N-PN-O5D     -2.43     96.56     107.57       2     B     401     NAD     PA-O5B-C5B     -2.42     107.47     121.35       2     B     401     NAD     O2N-PN-O5D     -2.41     96.66     107.57       2     A     401     NAD     C5D-C4D-C3D     -2.28     107.00     115.21       2     B     401     NAD     O4B-C1B-N9A     -2.27     105.74     108.75       2     A     401     NAD     C1B-N9A-C4A     -2.26     122.68     126.64	2	В	401	NAD	PN-O5D-C5D	-2.55	106.76	121.35
2     B     401     NAD     PA-O5B-C5B     -2.42     107.47     121.35       2     B     401     NAD     O2N-PN-O5D     -2.41     96.66     107.57       2     A     401     NAD     C5D-C4D-C3D     -2.28     107.00     115.21       2     B     401     NAD     O4B-C1B-N9A     -2.27     105.74     108.75       2     A     401     NAD     C1B-N9A-C4A     -2.26     122.68     126.64	2	A	401	NAD	PA-O5B-C5B	-2.50	107.03	121.35
2     B     401     NAD     O2N-PN-O5D     -2.41     96.66     107.57       2     A     401     NAD     C5D-C4D-C3D     -2.28     107.00     115.21       2     B     401     NAD     O4B-C1B-N9A     -2.27     105.74     108.75       2     A     401     NAD     C1B-N9A-C4A     -2.26     122.68     126.64	2	A	401	NAD	O2N-PN-O5D	-2.43	96.56	107.57
2     A     401     NAD     C5D-C4D-C3D     -2.28     107.00     115.21       2     B     401     NAD     O4B-C1B-N9A     -2.27     105.74     108.75       2     A     401     NAD     C1B-N9A-C4A     -2.26     122.68     126.64	2	В	401	NAD	PA-O5B-C5B	-2.42	107.47	121.35
2         B         401         NAD         O4B-C1B-N9A         -2.27         105.74         108.75           2         A         401         NAD         C1B-N9A-C4A         -2.26         122.68         126.64	2	В	401	NAD	O2N-PN-O5D	-2.41	96.66	107.57
2 A 401 NAD C1B-N9A-C4A -2.26 122.68 126.64	2	A	401	NAD	C5D-C4D-C3D	-2.28	107.00	115.21
	2	В	401	NAD	O4B-C1B-N9A	-2.27	105.74	108.75
2 A 401 NAD O3B-C3B-C4B -2.17 104.84 111.08	2	A	401	NAD	C1B-N9A-C4A	-2.26	122.68	126.64
	2	A	401	NAD	O3B-C3B-C4B	-2.17	104.84	111.08



Continued from previous page...

Mol	Chain	Res	Type	Atoms	$\mathbf{Z}$	$Observed(^o)$	$\mathbf{Ideal}(^o)$
2	В	401	NAD	C5D-C4D-C3D	-2.16	107.43	115.21
4	В	402	7MT	C16-N17-C10	2.10	120.29	118.70
2	В	401	NAD	O3B-C3B-C4B	-2.10	105.04	111.08
2	В	401	NAD	C1B-N9A-C4A	-2.08	122.99	126.64
2	A	401	NAD	O4B-C1B-N9A	-2.03	106.05	108.75

There are no chirality outliers.

All (20) torsion outliers are listed below:

Mol	Chain	Res	Type	Atoms
2	A	401	NAD	C5D-O5D-PN-O3
2	A	401	NAD	C5D-O5D-PN-O1N
2	A	401	NAD	O4D-C1D-N1N-C2N
2	A	401	NAD	O4D-C1D-N1N-C6N
2	A	401	NAD	C2D-C1D-N1N-C2N
2	A	401	NAD	C2D-C1D-N1N-C6N
2	В	401	NAD	C5B-O5B-PA-O1A
2	В	401	NAD	C5D-O5D-PN-O1N
2	В	401	NAD	O4D-C1D-N1N-C2N
2	В	401	NAD	O4D-C1D-N1N-C6N
2	В	401	NAD	C2D-C1D-N1N-C2N
2	A	401	NAD	O4D-C4D-C5D-O5D
2	В	401	NAD	O4D-C4D-C5D-O5D
2	A	401	NAD	C5D-O5D-PN-O2N
2	В	401	NAD	C5D-O5D-PN-O2N
2	В	401	NAD	C2D-C1D-N1N-C6N
2	В	401	NAD	O4B-C4B-C5B-O5B
2	A	401	NAD	PN-O3-PA-O2A
2	A	401	NAD	C3D-C4D-C5D-O5D
2	В	401	NAD	C3B-C4B-C5B-O5B

There are no ring outliers.

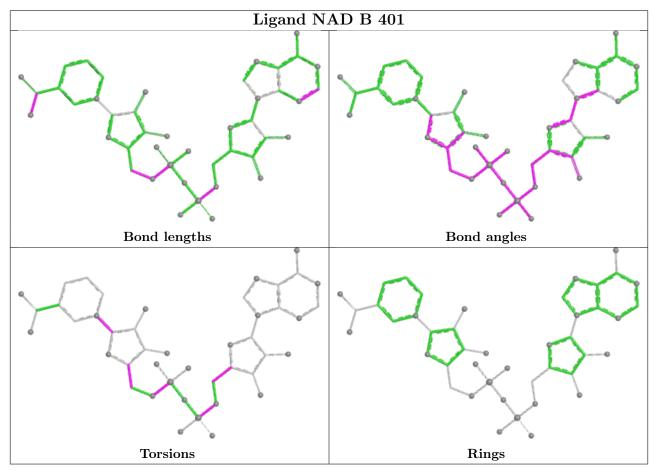
1 monomer is involved in 1 short contact:

$\mathbf{Mol}$	Chain	Res	Type	Clashes	Symm-Clashes
2	A	401	NAD	1	0

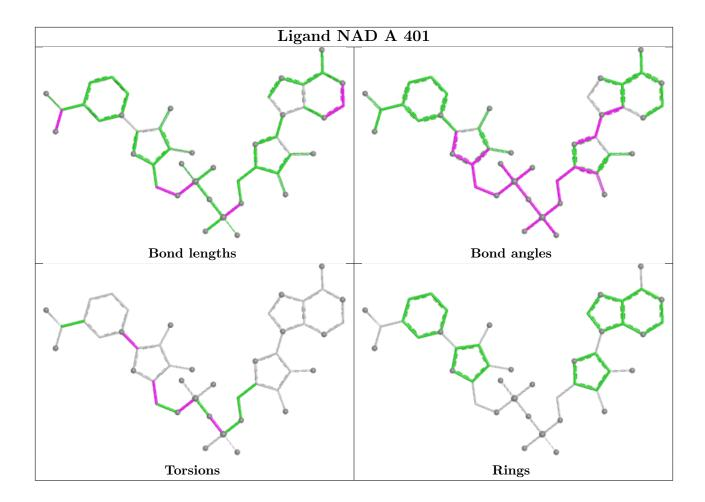
The following is a two-dimensional graphical depiction of Mogul quality analysis of bond lengths, bond angles, torsion angles, and ring geometry for all instances of the Ligand of Interest. In addition, ligands with molecular weight > 250 and outliers as shown on the validation Tables will also be included. For torsion angles, if less then 5% of the Mogul distribution of torsion angles is within 10 degrees of the torsion angle in question, then that torsion angle is considered an outlier.



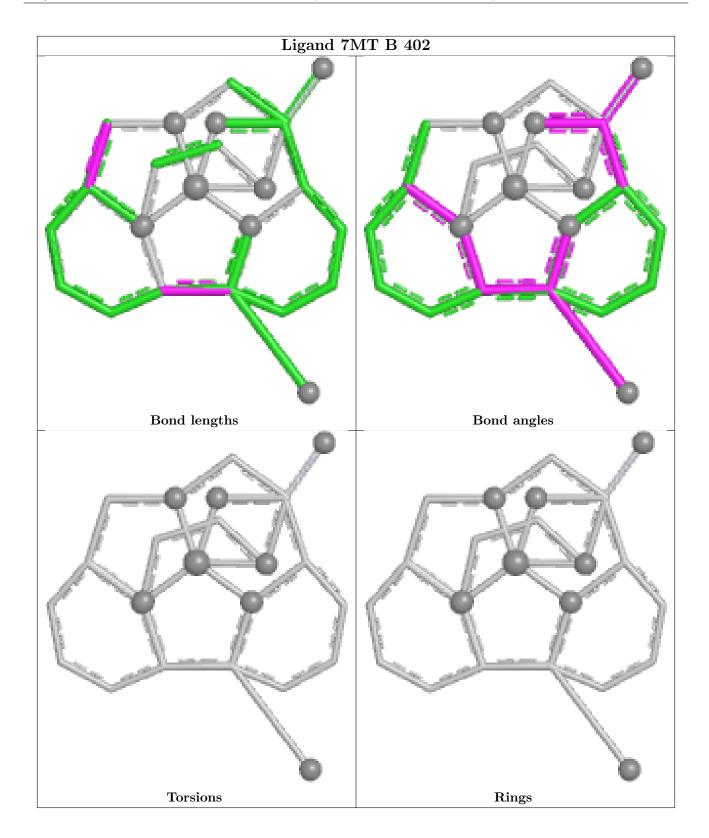
Any bond that is central to one or more torsion angles identified as an outlier by Mogul will be highlighted in the graph. For rings, the root-mean-square deviation (RMSD) between the ring in question and similar rings identified by Mogul is calculated over all ring torsion angles. If the average RMSD is greater than 60 degrees and the minimal RMSD between the ring in question and any Mogul-identified rings is also greater than 60 degrees, then that ring is considered an outlier. The outliers are highlighted in purple. The color gray indicates Mogul did not find sufficient equivalents in the CSD to analyse the geometry.











## 5.7 Other polymers (i)

There are no such residues in this entry.



## 5.8 Polymer linkage issues (i)

There are no chain breaks in this entry.



### 6 Fit of model and data (i)

### 6.1 Protein, DNA and RNA chains (i)

In the following table, the column labelled '#RSRZ>2' contains the number (and percentage) of RSRZ outliers, followed by percent RSRZ outliers for the chain as percentile scores relative to all X-ray entries and entries of similar resolution. The OWAB column contains the minimum, median,  $95^{th}$  percentile and maximum values of the occupancy-weighted average B-factor per residue. The column labelled 'Q< 0.9' lists the number of (and percentage) of residues with an average occupancy less than 0.9.

Mol	Chain	Analysed	<RSRZ $>$	# RSRZ > 2	$OWAB(A^2)$	Q < 0.9
1	A	$322/341 \ (94\%)$	0.23	12 (3%) 41 50	27, 47, 78, 108	0
1	В	322/341 (94%)	0.21	14 (4%) 35 44	28, 48, 86, 114	0
All	All	644/682 (94%)	0.22	26 (4%) 38 4	27, 48, 82, 114	0

All (26) RSRZ outliers are listed below:

Mol	Chain	Res	Type	RSRZ
1	В	162	PRO	4.6
1	A	261	LEU	4.4
1	A	258	ALA	3.7
1	В	126	GLY	3.5
1	A	260	GLY	3.5
1	В	164	MET	3.5
1	A	259	ALA	3.3
1	В	283	ASP	3.3
1	В	282	GLY	3.2
1	В	166	SER	3.1
1	A	277	ASP	2.9
1	A	257	ILE	2.8
1	A	125	LYS	2.8
1	В	125	LYS	2.8
1	A	263	ARG	2.5
1	В	279	PRO	2.5
1	В	163	GLU	2.5
1	A	262	ILE	2.4
1	A	219	MET	2.4
1	В	311	HIS	2.3
1	В	182	VAL	2.3
1	A	256	ALA	2.3
1	В	278	ASP	2.2
1	A	289	PHE	2.1



Continued from previous page...

Mol	Chain	Res	Type	RSRZ
1	В	312	LYS	2.1
1	В	165	LEU	2.0

### 6.2 Non-standard residues in protein, DNA, RNA chains (i)

There are no non-standard protein/DNA/RNA residues in this entry.

### 6.3 Carbohydrates (i)

There are no monosaccharides in this entry.

### 6.4 Ligands (i)

In the following table, the Atoms column lists the number of modelled atoms in the group and the number defined in the chemical component dictionary. The B-factors column lists the minimum, median,  $95^{th}$  percentile and maximum values of B factors of atoms in the group. The column labelled 'Q< 0.9' lists the number of atoms with occupancy less than 0.9.

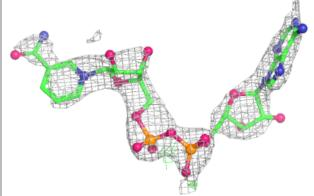
Mol	Type	Chain	Res	Atoms	RSCC	RSR	$\operatorname{B-factors}( \mathring{\mathbf{A}}^2 )$	Q<0.9
3	TB	A	403	1/1	0.74	0.06	156,156,156,156	0
2	NAD	В	401	44/44	0.81	0.28	60,71,87,93	44
2	NAD	A	401	44/44	0.85	0.22	31,67,83,90	44
3	TB	A	402	1/1	0.98	0.05	150,150,150,150	0
4	7MT	В	402	30/30	0.99	0.16	33,50,59,64	0

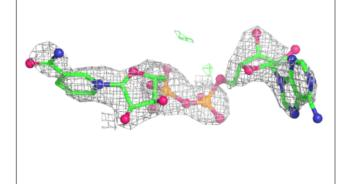
The following is a graphical depiction of the model fit to experimental electron density of all instances of the Ligand of Interest. In addition, ligands with molecular weight > 250 and outliers as shown on the geometry validation Tables will also be included. Each fit is shown from different orientation to approximate a three-dimensional view.

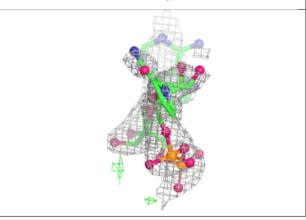


#### Electron density around NAD B 401:

 $2 {\rm mF}_o\text{-}{\rm DF}_c$  (at 0.7 rmsd) in gray  ${\rm mF}_o\text{-}{\rm DF}_c$  (at 3 rmsd) in purple (negative) and green (positive)

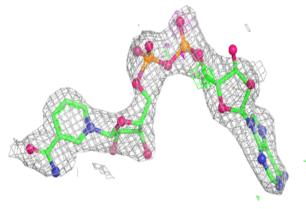


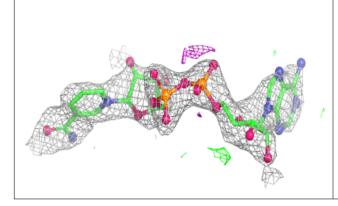


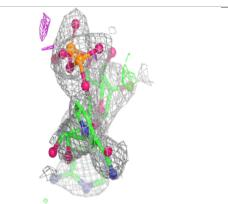


#### Electron density around NAD A 401:

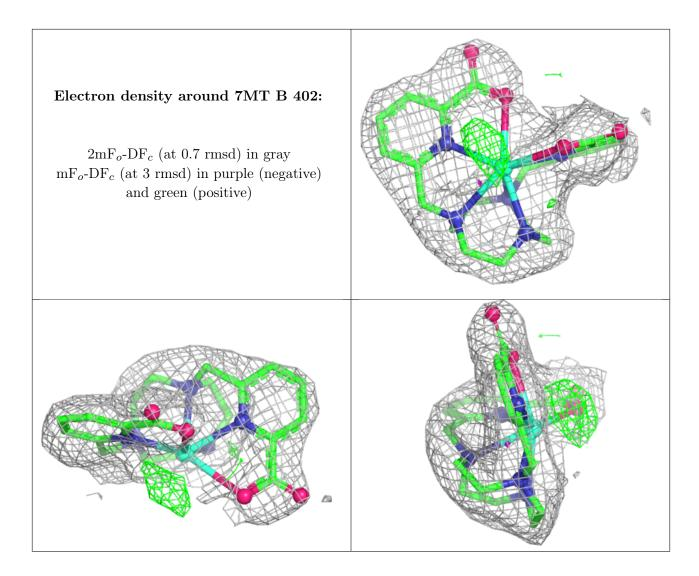
 $2 {\rm mF}_o\text{-}{\rm DF}_c$  (at 0.7 rmsd) in gray  ${\rm mF}_o\text{-}{\rm DF}_c$  (at 3 rmsd) in purple (negative) and green (positive)











### 6.5 Other polymers (i)

There are no such residues in this entry.

